

# **Five Ways Primary School**

Langholm Drive Heath Hayes Cannock Staffs WS12 2EZ Headteacher: Telephone: Website: Email: Mrs Rachel Mander B.Ed. Hons 01543 278071 www.fiveways.staffs.sch.uk admin@fiveways.staffs.sch.uk

#### Year 5 Class 5NL

Dear Pandas,

It has been great to see so many of you on our Zoom calls! Please find updated learning activities for Wednesday, Thursday and Friday below.

I will be continuing Zoom call introductions to Maths and English sessions. Details can be found below. Each zoom will be roughly 20-30 minutes. When you do log onto a zoom, please make sure you are organised with paper and a pen or pencil and that you have a quiet place to work. It may also be useful to use headphones so you can hear me as clearly as possible.

It is the same meeting code and password for all meetings:

Join Zoom Meeting https://us04web.zoom.us/j/3299114315?pwd=eEd1bWx1VW1Lb094TWILMDIZVmFGdz09

Meeting ID: 329 911 4315 Passcode: fiveways

Wednesday 6 <sup>th</sup> January	9.30am	English input
Wednesday 6 <sup>th</sup> January	11am	Maths input
Thursday 7 <sup>th</sup> January	9.30am	English input
Thursday 7 <sup>th</sup> January	11am	Maths input

From Mrs Lindsay 😊

Day	English	Maths
Wed	Scroll down to find work set below this	LO: Finding the area of compound shapes. Watch this
	letter.	video for a recap first of perimeter and area of rectangles
		and then it moves onto finding the perimeter and <u>area</u> of
	LO: To use a range of techniques to	rectilinear shapes:
	describe a picture.	Maths KS2: As The Crow Flies - BBC Teach
		Watch it up to 3minutes 17 seconds. You don't need the
		last bit!
		Then access the work saved on the website: Wednesday Maths NL. It has 3 levels to choose from. If you do complete the 1 star sheets, make sure you try one or two questions from the 2 star sheets so you get used to splitting up the shapes!















Thurs	Writing Activity:	LO: Finding the area of compound shapes.
	Using one of the pictures from yesterday,	
	either write a short story or a newspaper article about the snow people coming to	Reasoning and Problem Solving
	life!	Work at the end of this letter.
	You may want to include some of the	
	sentences you created yesterday.	
	Think about how your story/ article could	
	start and what adventures they may go on!	
Fri	Ask an adult to test you on your	TT Rockstars Battle:
	personalised spellings from before Christmas. Our new words are below:	So the results of our last battle are below:
	LO: Using hyphens in words	4TH DECEMBER - 16TH DECEMBER
	1. co-operate	The second sec
	<ol> <li>co-ordinate</li> <li>co-own</li> </ol>	
	4. re-enter	I have emailled certificates to the top 3 players for the girls and the boys. Well done to each of you!
	<ol> <li>re-elect</li> <li>re-educate</li> </ol>	
	7. ex-convict	There is a new active battleso today's maths is to spend some time on TT Rockstars to contribute to your team.
	<ol> <li>ex-boyfriend</li> <li>ex-wife</li> </ol>	
	10. mid-Atlantic	Let the battle commence😊
	Use the website below to practice.	
	https://spellingframe.co.uk/spelling- rule/37/44-Use-of-the-hyphen	8TH JANUARY - 14TH JANUARY
	Spellingframe North / Look	5NL Pandas 2020-21 Girls         5NL Pandas 2020-21 Boys
	Home Alone Context Context-tion Spetting Roles 44 - Use of the hypoten	
	Segment Cards Spelling Tiles Practice / Test	TI MESTARI ES
	Click on practice (shown above) and	
	then have a go on 'Begin Practice'.	KOKK7 JAK7
	Listen to the words and check the sentences for meaning. Begin Plastice Begin Test	Optional: To complete the arithmetic paper you have at home or one I have downloaded from the website.
		Or to finish off the work from yesterday and maybe have
	Then complete the word sheets at the	a go at one of the greater depth maths challenges!
	end of this letter.	















### Other subjects:

#### Science from Mrs Jackson:

L.O: To find out about how simple machines work.

We will be looking at Lesson 6 - What impact do gears, levers and pulleys have on forces? (thenational.academy)

Take the introductory quiz before watching the lesson on levers, pulleys and gears. Watch and interact with the main video answering the questions and labelling the diagrams as you go. Test your learning with the final quiz.

Art from Mrs Peters:

LO: Create a large scale piece of art.

Ever watched the program '**Art Attack**'? No? Well I bet your adults have!

- Watch one (or more) episode on YouTube, here's a link but there are loads if you search Art Attack https://www.youtube.com/watch?v=aNkLvjfj-6w
- Use items from around the house to create a 'Big Art Attack'.
- Take a photo (from above) when finished and send it to a friend...Can they tell what it is?

"Don't forget to share your work with Mrs Peters when you return to school!"

Looking for something active?



Active 8 Minute Workout 2 | The Body Coach TV - Bing video















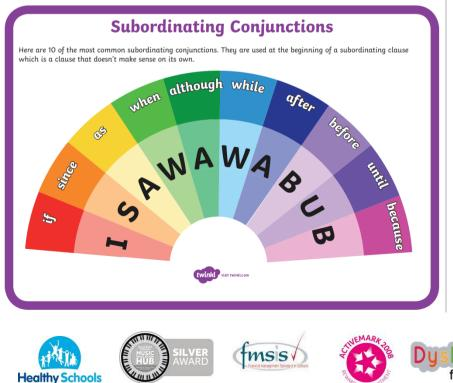
# English - Wednesday:

Choose one of the pictures to complete the sentence menu about:



## Mrs Líndsay's Sentence Menu:

- 1. A question with a modal verb.
- 2. Includes an adverbial for time and 2 adjectives.
- 3. A relative clause within your sentence. (who, which, that)
- 4. A sentence that includes a list.
- 5. Use reported speech.
- 6. Change sentence 5 to direct speech.
- 7. Use subordinating conjunction at the start remember your comma!
- 8. Use subordinating conjunction within your sentence remember your comma!
- 9. A headline use alliteration or pun.
- 10. An expanded noun phrase (think back from yesterday)













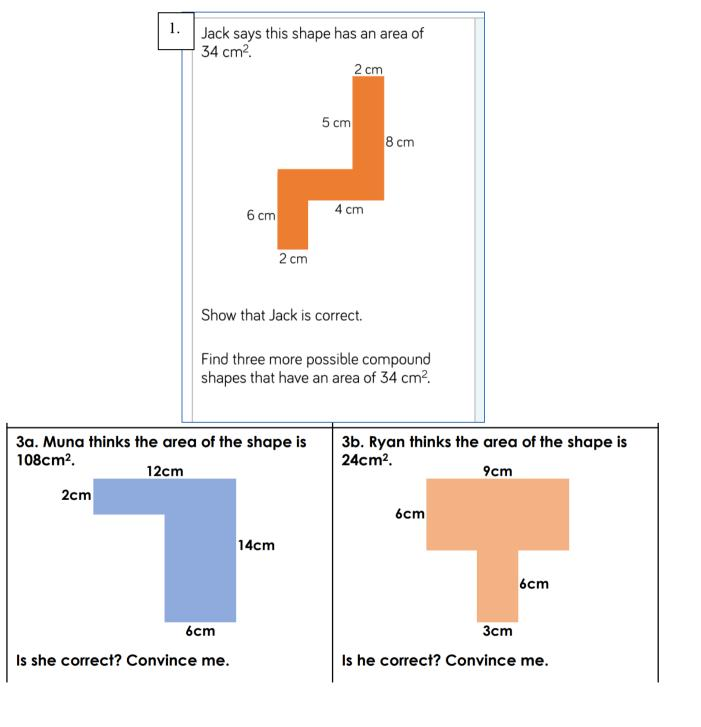


### Maths – Thursday – Remember Wednesday's work is uploaded onto website

Please complete at least 2 of the questions below. (ignore the random numbers  $\bigcirc$ ) They are quite tricky so be careful when choosing which ones to complete! The higher the number, the harder the question. Also, be aware that questions 6a, 6b and 9a and 9b have a mixture of units of measurements.

Remember the following steps:

- Step 1: Decide how you are going to split the shape. Remember there is usually at least 2 different options.
- Step 2: Once you have split them how does that affect the different side lengths?
- Step 3: Work out the area of each rectangle. (length x width)
- Step 4: Add all the areas together.







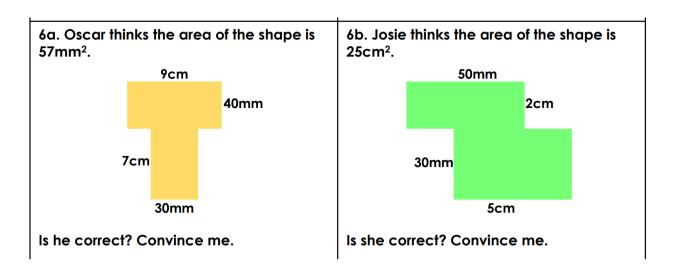


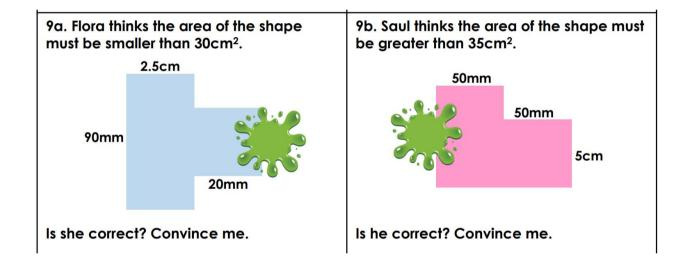






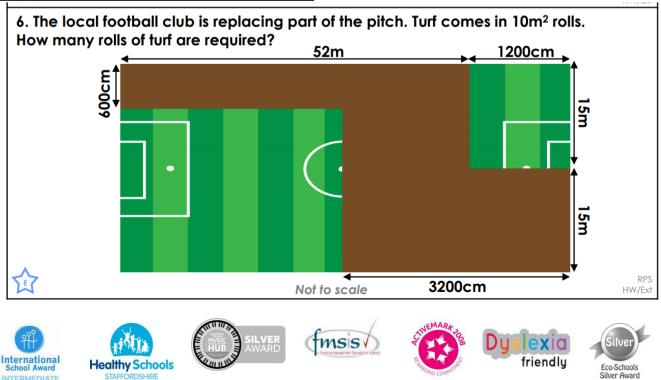


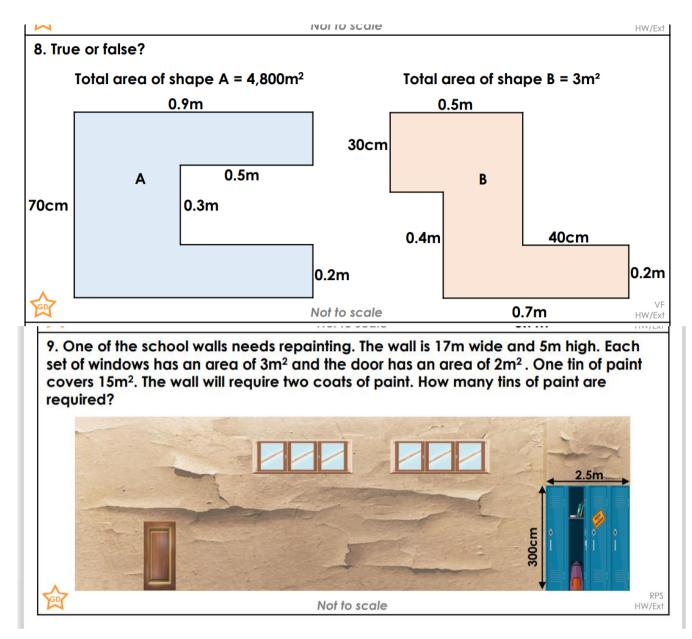




# Greater depth Challenges (Optional)

INTERMEDIATE





Friday: Choose 2 of the words from the spelling list to complete the charts below:















Partition the word into chunks to make it easy to learn.	List some synonyms (similar words)	Best handwriting – all joined – x5
What do you think the word means?	What word type is it? (verb, noun, adjective, adverb etc)	How many words can you make from the letters?

Partition the word into chunks to make it easy to learn.	List some synonyms (similar words)	Best handwriting – all joined – x
What do you think the word means?	What word type is it? (verb, noun, adjective, adverb etc)	How many words can you make fr the letters?















- -